

Figure 24-1: SRS Architecture. Verisign's SRS is hierarchically designed to meet the forecasted registration volume of the <u>.REALESTATE</u> gTLD, and it can be scaled to meet future registration volume increases.

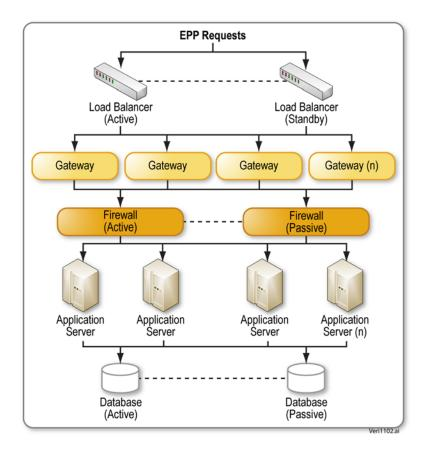


Figure 24-2: Built-in SRS Redundancy. Verisign's SRS system is built upon multiple layers of redundancy to ensure the system remains highly available.

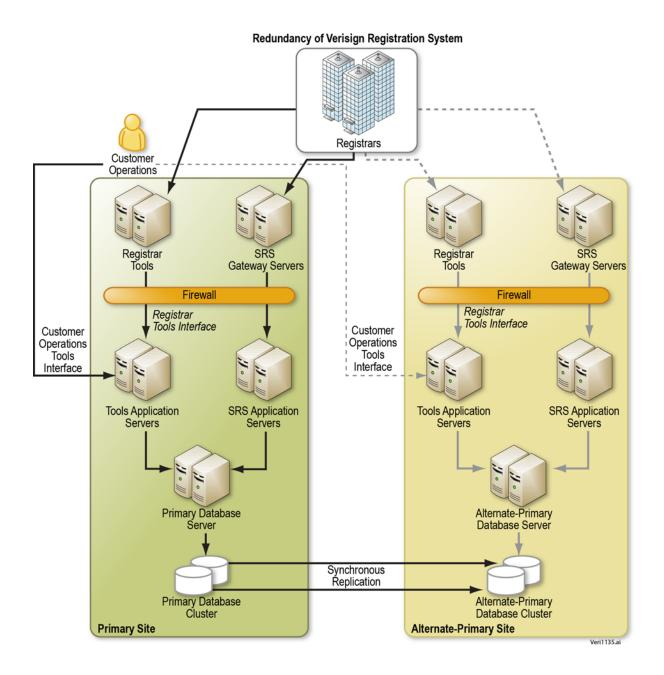


Figure 24-3: SRS Network Diagram. Verisign's fully redundant SRS design and geographically separated data centers help ensure service level availability requirements are met.

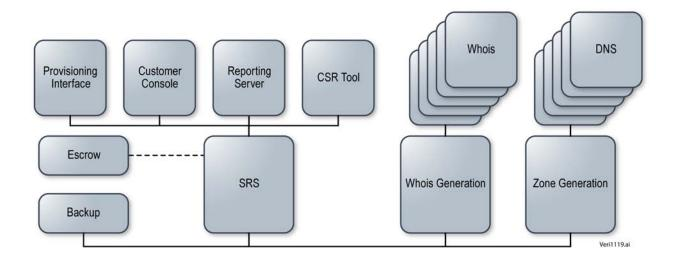


Figure 24-4: Technical Overview. Verisign's SRS provides the registrar-facing component of the system establishing the zone file needed to enable DNS and Whois services.